

#### **CLUB MEADOW 12**

Lot Size

0.47 Acres

5 Bedrooms, 5 Full Baths,2 Half Baths + Pool and Sauna

Living Space

5,000 SF

Home Type

**Dutchess Traditional** 

Lot Price

\$10,000,000

With ample space for gathering with friends and family, Club Meadow 12 is a 5,000 sq foot home expertly designed for a lifetime of memories. Centrally located in the heart of Silo Ridge, this home is just a quick walk, golf cart or bike ride away from the Family Barn, filled with activities for kids of all ages. For those looking to golf or just enjoy the spectacular views, the Ridge House, featuring a golf shop, putting course, driving range and adult restaurant is just steps away.

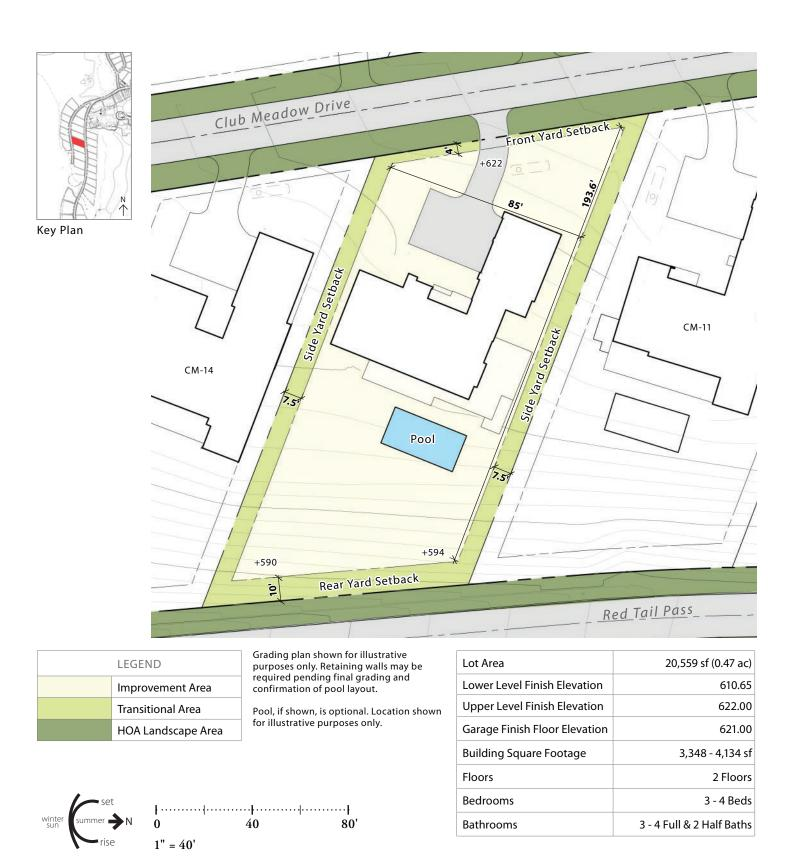
This expansive retreat features 5 bedrooms, 5 full baths, pool, sauna, calming private rooms and festive gathering spaces, all with expansive views looking across the valley towards the equestrian center. Enjoy sunrises over the rolling hills, south views of Oblong Lake and panoramic vistas.





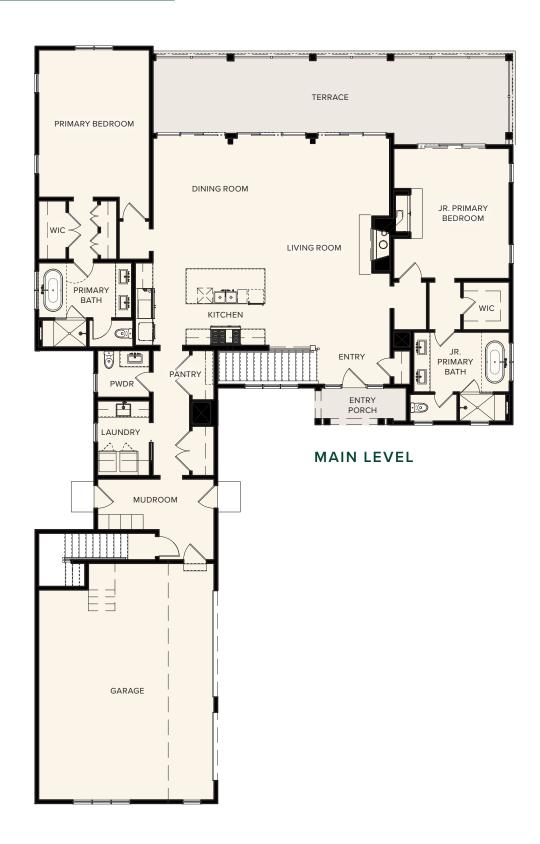
CLUB MEADOW HOME 12





Grading related to Master Developer improvements is not shown on Homesite Diagrams. Homesite must be surveyed by owner to verify topography per section 2.4.1. Some lots may have slopes greater than 15%.

CLUB MEADOW HOME 12



## LAYOUT LIVING SPACE

2

Half Bathrooms

Bedrooms5Interior4,974 SFBathrooms5Terrace/Covered Porch1,146 SF

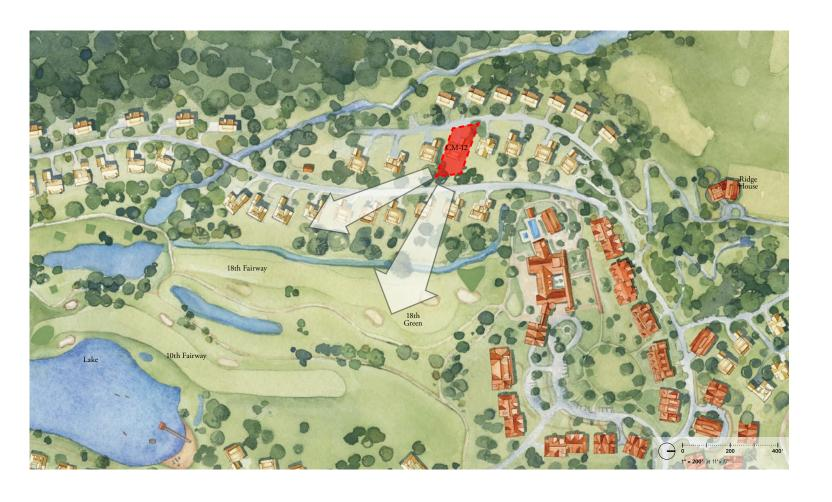
#### LOWER LEVEL



# UPPER LEVEL & IN-LAW SUITE



CONTEXT PLAN





CONCEPT IMAGERY





EXTERIOR INSPIRATION

EXTERIOR FINISHES







- Muted olive siding color
- Window and door finish to coordinate with siding
- X style entry and garage door





SIDING TYPE SIHPLAP SIDING



TRIM, SIDING, & CEILING FINISH
BM ARBORCOAT - SQUIRREL TAIL 1476 SOLID



GUTTER COPPER



ROOF (SHINGLES) CEDAR SHINGLE



EXTERIOR STONE CT FIELDSTONE (ROUND)



PATIO STONE

NATURAL CLEFT W/ FLAMED EDGE

TEXTURED FINISH



EXTERIOR RAILING & POST FINISH
BM ARBORCOAT

EXTERIOR FINISHES

EXTERIOR LIGHTING



ENTRY DOOR STYLE X-STYLE



DOOR FINISH STAINED - BLUE SHADOW SW 3531



ENTRY DOOR HARDWARE
BACKPLATE: METRO
LEVER: REED
FINISH: WHITE BRONZE DARK



MULTISLIDE DOOR HARDWARE FINISH: BRONZE



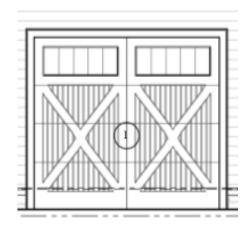
WINDOW & MUTLISLIDE CLADDING FINISH: CLAY



WINDOW FINISH BRONZE



WINDOW HARDWARE FOLDING HANDLE CRANK



GARAGE DOOR STYLE
FINISH: FROSTED TEMPERED GLASS



DOOR FINISH STAINED - BLUE SHADOW



CEILING FAN SIZE: 52" FINISH: TEXTURED BRONZE & MATTE BLACK BLADES \*NO LIGHT




WALL SCONCE SIZEL 12.5"W X 8"H FINISH: COPPER

\*UNLESS OTHERWISE NOTED




Design Direction

- White walls throughout
- Neutral contrasting trim and door color
- Window finish painted to match trim
- Medium tone wood flooring
- White stair railing and balusters









DOOR STYLE
TWO PANEL FLAT W/ FLAT STICKING



DOOR & TRIM FINISH BM - EDGECOMB GRAY HC-173 FINISH: SATIN



DOOR HARDWARE - BACKPLATE METRO FINISH: WHITE BRONZE DARK



DOOR HARDWARE - KNOB SMALL POTATO KNOB FINISH: WHITE BRONZE DARK



DOOR HARDWARE - FINISH WHITE BRONZE DARK





DOOR HARDWARE 2-1/2" X 8-1/2" FINISH: WHITE BRONZE DARK



DOOR STOP FLOOR 2"H FINISH: WHITE BRONZE DARK

MAIN INTERIOR SPACES

BATHROOM INSPIRATION












- Neutral painted Kitchen cabinetry
- Backsplash with handmade feel
- Muted colored cabinetry in secondary spaces
- Medium tone timbers to coordinate with wood flooring










Design Direction

- Stained vanities
- Neutral stone and tile
- Dark plumbing and hardware



WALL FINISH BM - WHITE DOVE OC-17 FINISH: MATTE



CEILING FINISH BM - WHITE DOVE OC-17 FINISH: MATTE



CABINET HARDWARE EGG KNOB - 1-1/4"DIA



HARDWARE FINISH MEDIUM BRONZE PATINA



SHOWER DOOR, SURROUND, & NICHE MOSA WHITE - MARBLE FINISH: HONED \*SLAB



BATHROOM, SHOWER FLOOR, & BASE NOVA BLUE - LIMESTONE SIZE: 12" X 24" BRICKSET, AT BATH SIZE: 2" X 2" MOSAIC AT SHOWER FINISH: HONED





CABINET STYLE

SHAKER

CABINET FINISH BM - WHITE DOVE OC-17 FINISH: SATIN



SHOWER WALL & NICHE SURROUND MESNIE - VALQUIRIA LUCIDO SIZE: 3" X 6" BRICKSET FINISH: GLOSSY \*NICHE TRIM






COUNTERTOP, BACKSPLASH, & BENCH MOSA WHITE - MARBLE FINISH: HONED



BM - WHITE DOVE OC-17 FINISH: EGGSHELL



BM - WHITE DOVE OC-17 FINISH: EGGSHELL

## 003 & 013 - SECONDARY BATHROOM FIXTURES



FAUCET
ROHL - LOMBARDIA C-SPOUT
WIDESPREAD FAUCET W/ LEVER HANDLE
FINISH: UNLACQUERED BRASS



FIXTURE FINISH UNLACQUERED BRASS



TOILET
TOTO - PROMENADE
TWO-PIECE TOILET
1.28 GPF
SEAT HEIGHT: 17-1/4"
FINISH: WHITE



LEVER FINISH UNLACQUERED



SHOWERHEAD ROHL - 8-JET ADJUSTABLE SHOWERHEAD FINISH: UNLACQUERED BRASS



TOWEL BAR ROHL - LOMBARDIA 24" TOWEL BAR FINISH: UNLACQUERED BRASS



TOWEL RING ROHL - LOMBARDIA FINISH: UNLACQUERED BRASS





SHOWER CONTROL
ROHL - LOMBARDIA THERMOSTATIC
TRIM PLATE W/ VOLUME CONTROL
FINISH: UNLACQUERED BRASS



HAND SHOWER BRACKET ROHL - HANDSHOWER HOLDER FINISH: UNLACQUERED BRASS

HAND SHOWER
ROHL - LOMBARDIA
SINGLE-FUNCTION
HANDSHOWER
FINISH: UNLACQUERED
BRASS



PAPER HOLDER
ROHL - LOMBARDIA
FINISH: UNLACQUERED
BRASS



ROBE HOOK ROHL - LOMBARDIA FINISH: UNLACQUERED BRASS

## 003 & 013 - SECONDARY BATHROOM SHOWER COMPONENTS



SHOWER PULL ROUNDED FINISH:



FINISH
POLISHED BRASS
(UNCOATED)



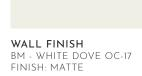
SHOWER HINGE FINISH: POL. BRASS (UNCOATED)



SHOWER GLASS ENCLOSURE MOUNTS FRONT & REAR VIEW FINISH: POL. BRASS (UNCOATED)



SHOWER DRAIN FINISH: ALUMINUM - BRUSHED BRASS






CEILING FINISH BM - WHITE DOVE OC-17 FINISH: MATTE



CARPET SILVER STRAND - 4126



**WALL FINISH**BM - WHITE DOVE OC-17
FINISH: MATTE



**CEILING FINISH**BM - WHITE DOVE OC-17
FINISH: MATTE



CARPET SILVER STRAND - 4126

016 - POWDER ROOM FINISHES



FLOOR - WOOD ARTISTRY - ORLEANS COLLECTION WILMINGTON



COUNTERTOP & 10" BACKSPLASH STATUARY - MARBLE FINISH: HONED



**VANITY STYLE**OPEN STYLE, STAINED VANITY
NO HARDWARE



WALL FINISH - VERTICAL SHIPLAP BM - WHITE DOVE OC-17 FINISH: MATTE



CEILING FINISH

BM - WHITE DOVE OC-17
FINISH: MATTE



DOOR & TRIM FINISH BM - EDGECOMB GRAY



Cabinet finish Stained - moonbeam



FAUCET
ROHL - LOMBARDIA WALL-MOUNTED
WIDESPREAD FAUCET W/ LEVER HANDLES
FINISH: UNLACQUERED BRASS



TOILET
TOTO - PROMENADE
TWO-PIECE TOILET
1.28 GPF
SEAT HEIGHT: 17-1/4"
FINISH: WHITE



FIXTURE FINISH UNLACQUERED BRASS



LEVER FINISH UNLACQUERED BRASS



TOWEL RING ROHL - LOMBARDIA FINISH: UNLACQUERED BRASS



PAPER HOLDER ROHL - LOMBARDIA FINISH: UNLACQUERED BRASS



WALL FINISH BM - WHITE DOVE OC-17 FINISH: MATTE


**CEILING FINISH**BM - WHITE DOVE OC-17
FINISH: MATTE



FLOOR - WOOD ARTISTRY - ORLEANS COLLECTION WILMINGTON



TIMBER FINISH ESPRESSO



WALL FINISH (AT BAR ONLY)
VERTICAL SHIPLAP
BM - TATE OLIVE - HC-112
FINISH: SATIN



COUNTERTOP & BACKSPLASH PA SOAPSTONE FINISH: HONED





CABINET STYLE
SHAKER
\*INSET GLASS AT UPPERS



CABINET & SHELVING FINIS BM - TATE OLIVE - HC-1112 FINISH: SATIN



HARDWARE FINISH MEDIUM BRONZE PATINA



CABINET HARDWARE EMTEK EGG KNOB - 1-1/4"DIA



APPLANCE HARDWARE EMTEK RAIL PULL - 6"L

\*UNLESS OTHERWISE NOTED



FAUCET PERRIN & ROWE HOLBORN PULLDOWN FAUCET FINISH: UNLACQUERED BRASS



ROHL - UNDERMOUNT ALLIA FIRECLAY UNDERMOUNT 17" X 17" X 8" O.D.



ICE MAKER SUBZERO 15" ICE MAKER FINISH: PANEL OVERLAY \*LEFT HINGE



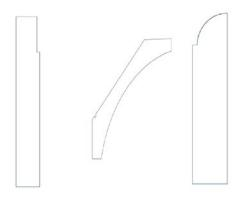
REFRIGERATOR DRAWERS 24" REFRIGERATOR DRAWERS FINISH: PANEL OVERLAY



WALL FINISH
BM - WHITE DOVE OC-17
MAIN ROOMS: MATTE
BATHROOMS: EGGSHELL



FLOOR - WOOD ARTISTRY - ORLEANS COLLECTION



BASE & TRIM STYLE Contemporary



CARPET SILVER STRAND - 4126



BASE & TRIM FINISH BM - EDGECOMB GRAY HC-173 FINISH: SATIN

\*WOOD BASE AT WOOD FLOORING AND CARPET LOCATIONS



INT. WINDOW FINISH BM - WHITE DOVE OC-17 FINISH: SATIN

CEILING FINISH BM - WHITE DOVE OC-17

MAIN ROOMS: MATTE BATHROOMS: EGGSHELL



TIMBER FINISH ESPRESSO

STAIR FINISHES - THROUGHOUT 104 - KITCHEN FIXTURES



STAIR STYLE INSPIRATION



TREAD -FINISH

ARTISTRY - ORLEANS COLLECTION
WILMINGTON



NEWEL POST CUSTOM AS PER INSPIRATION



BALUSTER 1-1/4" SQUARE



FAUCET
PERRIN & ROWE
HOLBORN BRIDGE KITCHEN FAUCET W/ SIDESPRAY
LEVER HANDLES
FINISH: UNLACQUERED BRASS



SINK SHAWS SHAKER FIRECLAY UNDERMOUNT SINGLE BOWL SIZE: 30" X 18-1/8" X 10-7/16" O.D. FINISH: WHITE W/ BRASS DRAIN



RISER FINISH BM - WHITE DOVE OC-17 FINISH: SATIN



**HANDRAIL** MODERN



NEWEL POST, BALUSTER, & HANDRAIL FINISH BM - WHITE DOVE OC-17 FINISH: SATIN

104 - KITCHEN APPLIANCES 104 - KITCHEN FINISHES



HOOD LINER WOLF - 46" PRO HOOD LINER 19" DEPTH



COOKTOP
WOLF
48" DUAL FUEL RANGE (6 BURNERS/GRIDDLE)
FINISH: STAINLESS STEEL
KNOB COLOR: STAINLESS



REFRIGERATOR/FREEZER

48" SIDE BY SIDE REGRIGERATOR/FREEZER
(W/ INTERNAL ICE MAKER & WATER DISPENSER)
FINISH: PANEL OVERLAY



DISHWASHER ASKO 24" DISHWASHER FINISH: PANEL OVERLAY




WINE STORAGE
SUBZERO
24" UNDERCOUNTER
WINE STORAGE
FINISH: PANEL OVERLAY
\*RIGHT HINGE




MICROWAVE
WOLF
24" E SERIES TRANSITIONAL DROPDOWN DOOR MICROWAVE OVEN
FINISH: STAINLESS
TRIM KIT: STAINLESS STEEL



HOOD & UPPER CABINETRY STYLE
HOOD: SHAKER PANEL TO MATCH CABINETRY
UPPER CABINETS ON EITHER SIDE OF HOOD TO BE GLASS



COUNTERTOP & BACKSPLASH PA SOAPSTONE FINISH: HONED \*FULL HEIGHT BACKSPLASH



EDGE PROFILE SQUARE EASED 2 CM



CABINET STYLE SHAKER



**CABINET FINISH**BM - EDGECOMB GRAY HC-173
FINISH: SATIN



HARDWARE FINISH MEDIUM BRONZE PATINA



CABINET HARDWARE EMTEK EGG KNOB - 1-1/4"DIA



APPLANCE HARDWARE
EMTEK
RAIL PULL - 11"L (FRIDGE/FREEZER ONLY)
RAIL PULL - 6"L (OTHER APPLIANCES)

CABINET FINISH STAINED - MOONBEAM







- Modern farmhouse feel
- Painted horizontal shiplap
- Nickel plumbing and bronze hardware accents



FLOOR - WOOD ARTISTRY - ORLEANS COLLECTION WILMINGTON



COUNTERTOP & 10" BACKSPLASH ABSOLUTE BLACK - GRANITE FINISH: HONED 2CM



VANITY STYLE OPEN VANITY WITH SHELF



**WALL FINISH - VERTICAL SHIPLAP**BM - WHITE DOVE OC-17
FINISH: MATTE



DOOR & TRIM FINISH
BM - EDGECOMB GRAY HC-173
FINISH: SATIN
\*WOOD BASE

107 - POWDER ROOM FIXTURES



FAUCET ROHL - LOMBARDIA WALL-MOUNTED WIDESPREAD FAUCET W/ LEVER HANDLES FINISH: UNLACQUERED BRASS



TOILET
TOTO - PROMENADE
TWO-PIECE TOILET 1.28 GPF SEAT HEIGHT: 17-1/4" FINISH: WHITE



FIXTURE FINISH UNLACQUERED BRASS



LEVER FINISH UNLACQUERED BRASS




TOWEL RING ROHL - LOMBARDIA FINISH: UNLACQUERED



PAPER HOLDER ROHL - LOMBARDIA FINISH: UNLACQUERED BRASS



INSPIRATION





FLOOR - STONE BELGIAN BLUESTONE FINISH: BUSH HAMMERED
16" X 24", BASKETWEAVE

10. PLACE

10 - BLACK




CABINET STYLE SHAKER



CABINET HARDWARE EGG KNOB - 1-1/4"DIA



HARDWARE FINISH MEDIUM BRONZE PATINA



CABINET FINISH PAINTED BM - NANTUCKET GREY HC-111 FINISH: SATIN


110 - LAUNDRY FINISHES 110 - LAUNDRY FIXTURES



MATERIAL INSPIRATION



**WALL FINISH**BM - WHITE DOVE OC-17
FINISH: MATTE



COUNTERTOP & BACKSPLASH
3141 EGGSHELL - QUARTZ
FINISH: POLISHED
2CM



CABINET STYLE SHAKER



HARDWARE FINISH MEDIUM BRONZE PATINA



FLOOR - STONE BELGIAN BLUESTONE
16" X 24", BASKETWEAVE
FINISH: BUSH HAMMERED

GROUT
10 - BLACK



CABINET FINISH BM - WHITE DOVE OC-17 FINISH: MATTE



FAUCET PERRIN & ROWE
HOLBORN PULLDOWN FAUCET
FINISH: UNLACQUERED BRASS



FRANKE - MARIS GRANITE UNDERMOUNT SIZE: 25" X 22" X 12"O.D. FINISH: WHITE



WASHER 4.4 CUBIC FRONT-LOAD WASHER FINISH: WHITE SIDE-BY-SIDE



8.0 CUBIC FRONT-LOAD DRYER FINISH: WHITE SIDE-BY-SIDE



CABINET STYLE SHAKER





CABINET HARDWARE



CABINET FINISH STAINED - MOONBEAM

GROUT

14 - BISCUIT



NICHE INSPIRATION TILE W/ SLAB LEDGE



COUNTERTOP, BACKSPLASH, & BENCH EPHESUS DUNE - LIMESTONE

**CEILING FINISH** BM - WHITE DOVE OC-17 FINISH: EGGSHELL

WALL FINISH BM - WHITE DOVE OC-17

FINISH: HONED

2CM

FINISH: EGGSHELL

SHOWER DOOR SURROUND, & NICHE LEDGE EPHESUS DUNE - LIMESTONE FINISH: HONED



BATHROOM, SHOWER FLOOR, & BASE NOVA GREY - LIMESTONE SIZE: 12" X 24" BRICKSET FINISH: HONED



SHOWER FLOOR PARADISE BAIA STONE BLANCO





SHOWER WALL & NICHE BACK FLASH - IVORY SIZE: 5" X 5", STRAIGHT SET FINISH: GLOSSY

GROUT 38 - AVALANCHE



FAUCET ROHL - LOMBARDIA C-SPOUT WIDESPREAD FAUCET W/ LEVER HANDLE FINISH: UNLACQUERED BRASS



FIXTURE FINISH UNLACQUERED BRASS



TOILET TOTO - PROMENADE TWO-PIECE TOILET SEAT HEIGHT: 17-1/4" FINISH: WHITE



LEVER FINISH UNLACQUERED



SHOWERHEAD ROHL - 8-JET ADJUSTABLE SHOWERHEAD FINISH: UNLACQUERED BRASS



TOWEL BAR ROHL - LOMBARDIA 24" TOWEL BAR FINISH: UNLACQUERED BRASS



TOWEL RING ROHL - LOMBARDIA FINISH: UNLACQUERED BRASS





SHOWER CONTROL ROHL - LOMBARDIA THERMOSTATIC ROHL - LOMBARDIA TRIM PLATE W/ VOLUME CONTROL SINGLE-FUNCTION FINISH: UNLACQUERED BRASS



ROHL - HANDSHOWER HOLDER FINISH: UNLACQUERED BRASS

HAND SHOWER HANDSHOWER FINISH: UNLACQUERED BRASS



PAPER HOLDER ROHL - LOMBARDIA FINISH: UNLACQUERED BRASS



ROBE HOOK ROHL - LOMBARDIA FINISH: UNLACQUERED BRASS



TUB FILLER ROHL - LOMBARDIA EXPOSED FLOOR MOUNTED TUB FILLER W/ HANDSHOWER AND LEVER HANDLE FINISH: UNLACQUERED BRASS



BATHTUB AMERICH - ANDRINA FREESTANDING SIZE: 72"W X 36"D X 24"H FINISH: WHITE DRAIN FINISH: POLISHED BRASS



SHOWER PULL ROUNDED FINISH:



FINISH
POLISHED BRASS
(UNCOATED)



SHOWER HINGE FINISH: POL. BRASS (UNCOATED)



SHOWER GLASS ENCLOSURE MOUNTS FRONT & REAR VIEW FINISH: POL. BRASS (UNCOATED)



SHOWER DRAIN FINISH: ALUMINUM - BRUSHED BRASS



**WALL FINISH** BM - WHITE DOVE OC-17 FINISH: MATTE



CARPET SILVER STRAND - 4126



**CEILING FINISH**BM - WHITE DOVE OC-17
FINISH: MATTE



TIMBER FINISH ESPRESSO



**WALL FINISH** BM - WHITE DOVE OC-17 FINISH: MATTE



FLOOR - WOOD ARTISTRY - ORLEANS COLLECTION WILMINGTON



CEILING FINISH

BM - WHITE DOVE OC-17
FINISH: MATTE

TIMBER FINISH
ESPRESSO



INSPIRATION



FIREPLACE STYLE RUTHERFORD - 42" FIREPLACE \*WOOD BURNING



INTERIOR BRICK - BRICKSET



BRICK FINISH - PAINTED BM - EDGECOMB GRAY HC-173



SURROUND NOVA BLUE - LIMESTONE FINISH: HONED




BUMP-OUT STONE CT FIELDSTONE (ROUND)



SCREEN SQUARE W/ GLASS



BLACK METAL



**WALL FINISH**BM - WHITE DOVE OC-17
FINISH: MATTE



FLOOR - WOOD ARTISTRY - ORLEANS COLLECTION WILMINGTON



**CEILING FINISH**BM - WHITE DOVE OC-17
FINISH: MATTE TIMBER FINISH ESPRESSO



FIREPLACE STYLE MEDIA - 48" FIREPLACE \*GAS BURNING



INTERIOR BRICK - BRICKSET



BRICK FINISH - PAINTED BM - EDGECOMB GRAY HC-173



STONE SURROUND NOVA BLUE - LIMESTONE FINISH: HONED



**MANTEL** JACOBEAN



UPPER WALL FINISH - DRYWALL PORTOLA - LIMEWASH ANTIQUE WHITE



SCREEN SQUARE W/ GLASS







WALL FINISH BM - WHITE DOVE OC-17 FINISH: EGGSHELL



CABINET STYLE





SHAKER



CABINET FINISH STAINED - MOONBEAM



TILE W/ SLAB SURROUND

CABINET HARDWARE EGG KNOB - 1-1/4"DIA

HARDWARE FINISH MEDIUM BRONZE PATINA



COUNTERTOP, BACKSPLASH, & BENCH

APERLAE - MARBLE

FINISH: HONED

BATHROOM, SHOWER FLOOR, & BASE GROUT APERLAE - MARBLE SIZE: 12" X 24" BRICKSET, AT BATH SIZE: 2" X 2" MOSAIC AT SHOWER FINISH: HONED



38 - AVALANCHE



SHOWER DOOR SURROUND & SHOWER NICHE SURROUND

APERLAE - MARBLE FINISH: HONED



SHOWER WALL & NICHE BACK CERAMIC - CAFE, LATTE SIZE: 3" X 12". BRICKSET FINISH: GLOSSY





TOILET TOTO - PROMENADE TWO-PIECE TOILET 1.28 GPF SEAT HEIGHT: 17-1/4" FINISH: WHITE



LEVER FINISH UNLACQUERED BRASS



FAUCET WIDESPREAD FAUCET W/ LEVER HANDLE
FINISH: LINE ACCUERGE 2011 FINISH: UNLACQUERED BRASS



FIXTURE FINISH



SHOWERHEAD ROHL - CALLIANO 8-JET ADJUSTABLE SHOWERHEAD FINISH: UNLACQUERED BRASS



TOWEL BAR ROHL - LOMBARDIA 24" TOWEL BAR FINISH: UNLACQUERED BRASS



TOWEL RING ROHL - LOMBARDIA FINISH: UNLACQUERED BRASS



RAIN SHOWERHEAD ROHL - RODELLO 12" RAIN SHOWER HEAD FINISH: UNLACQUERED BRASS



SHOWER CONTROL ROHL - LOMBARDIA THERMOSTATIC TRIM PLATE W/ VOLUME CONTROL FINISH: UNLACQUERED BRASS



BRASS

HAND SHOWER ROHL - LOMBARDIA SINGLE-FUNCTION HANDSHOWER FINISH: UNLACQUERED BRASS



PAPER HOLDER ROHL - LOMBARDIA FINISH: UNLACQUERED BRASS



ROHL - LOMBARDIA FINISH: UNLACQUERED BRASS



TUB FILLER
ROHL - LOMBARDIA
EXPOSED FLOOR MOUNTED TUB
FILLER W/ HANDSHOWER AND
LEVER HANDLE
FINISH: UNLACQUERED BRASS



BATHTUB AMERICH - ANDRINA FREESTANDING SIZE: 72°W X 36°D X 24°H FINISH: WHITE DRAIN FINISH: POLISHED BRASS



SHOWER PULL ROUNDED FINISH:



FINISH
POLISHED BRASS
(UNCOATED)



SHOWER HINGE FINISH: POL. BRASS (UNCOATED)



SHOWER GLASS ENCLOSURE MOUNTS FRONT & REAR VIEW FINISH: POL. BRASS (UNCOATED)



SHOWER DRAIN FINISH: ALUMINUM - BRUSHED BRASS

CABINET HARDWARE emtek egg knob - 1-1/4"dia

HARDWARE FINISH MEDIUM BRONZE PATINA



**WALL FINISH**BM - WHITE DOVE OC-17
FINISH: MATTE



CEILING FINISH BM - WHITE DOVE OC-17 FINISH: MATTE



FLOOR - WOOD ARTISTRY - ORLEANS COLLECTION WILMINGTON



SHAKER



CABINET STYLE





CABINET FINISH STAINED - MOONBEAM

38 - AVALANCHE



NICHE INSPIRATION TILE W/ SLAB LEDGE



COUNTERTOP & BACKSPLASH

APERLAE - MARBLE FINISH: HONED

2CM

CEILING FINISH BM - WHITE DOVE OC-17 FINISH: EGGSHELL

WALL FINISH

FINISH: EGGSHELL

BM - WHITE DOVE OC-17

SHOWER DOOR SURROUND, & NICHE LEDGE GOLDEN BEACH - LIMESTONE FINISH: HONED



BATHROOM, SHOWER FLOOR, & BASE
GOLDEN BEACH - LIMESTONE
SIZE: 18" X 18" STRAIGHT SET, AT BATH
SIZE: 2" X 2" MOSAIC AT SHOWER
GROUT
38 - AVAL FINISH: HONED



SHOWER WALL & NICHE MESNIE - MORGANO LUCIDO SIZE: 6" X 6", STRAIGHT SET FINISH: GLOSSY \*NICHE TRIM

GROUT 38 - AVALANCHE

## 214 - IN-LAW SUITE BATHROOM FIXTURES

FIXTURE FINISH

UNLACQUERED



ROHL - LOMBARDIA C-SPOUT
WIDESPREAD FAUCET W/ LEVER HANDLE
FINISH: UNLACQUERED BRASS



TOILET
TOTO - PROMENADE
TWO-PIECE TOILET
1.28 GPF
SEAT HEIGHT: 17-1/4"

FINISH: WHITE



LEVER FINISH UNLACQUERED BRASS



SHOWERHEAD

ROHL - 8-JET ADJUSTABLE

SHOWERHEAD

FINISH: UNLACQUERED BRASS



TOWEL BAR ROHL - LOMBARDIA 24" TOWEL BAR FINISH: UNLACQUERED BRASS



TOWEL RING
ROHL - LOMBARDIA
FINISH: UNLACQUERED
BRASS





SHOWER CONTROL

ROHL - LOMBARDIA THERMOSTATIC

TRIM PLATE W/O VOLUME CONTROL

FINISH: UNLACQUERED BRASS



BRACKET ROHL - HANDSHOWER HOLDER FINISH: UNLACQUERED BRASS

HAND SHOWER
ROHL - LOMBARDIA
SINGLE-FUNCTION
HANDSHOWER
FINISH: UNLACQUERED
BRASS



PAPER HOLDER
ROHL - LOMBARDIA
FINISH: UNLACQUERED
BRASS



ROBE HOOK ROHL - LOMBARDIA FINISH: UNLACQUERED BRASS

## 214 - IN-LAW SUITE BATHROOM SHOWER COMPONENTS



SHOWER PULL ROUNDED FINISH:



FINISH
POLISHED BRASS
(UNCOATED)



SHOWER HINGE FINISH: POL. BRASS (UNCOATED)



SHOWER GLASS ENCLOSURE MOUNTS FRONT & REAR VIEW FINISH: POL. BRASS (UNCOATED)



SHOWER DRAIN FINISH: ALUMINUM - BRUSHED BRASS

## INTERIOR CEILING FAN



#### CEILING FAN SIZE: 52" FINISH: WHITE W/ WHITE BLADES \*NO LIGHT

## THROUGHOUT - CLOSET FINISHES



WALL, CEILING, & TRIM FINISH BM - EDGECOMB GRAY - HC-173 WALL & CEILING FINISH: MATTE TRIM FINISH: SATIN



SHELVING FINISH VIVA MELAMINE - WEEKEND GETAWAY

## **BATHROOM SINK**

\*UNLESS OTHERWISE NOTED



SINK - UNDERMOUNT KOHLER - CAXTON RECTANGLE 20"W X 16"D X 5"H O.D. FINISH: WHITE



# Hudson Valley Lifestyle

The relaxed rural vibe of New York's historic Hudson Valley awaits you at Silo Ridge Field Club, a private, gated community on 850 scenic acres in Amenia, NY. Just two hours by automobile or train from Manhattan, this exclusive property offers members a world-class equestrian center, Tom Fazio-designed golf course, extensive and varied outdoor recreation, and the five-star amenities and unparalleled service that Discovery Land Company offers. Here in the heart of Dutchess County, you're surrounded by farmers' markets, apple orchards, and growers who produce fresh, local, and seasonal ingredients for the club's dining venues. Choose from a range of residences designed to reflect the area's unique aesthetic or select a custom lot for the estate you've always dreamed of. Limited to just 245 residences, Silo Ridge is a close-knit, environmentally conscious community that promotes an elevated family-forward lifestyle.











# Silo At a Glance

#### THE COMMUNITY

Silo Ridge offers a variety of residential opportunities, from spacious townhouses and condominiums to artfully crafted single-family homes tailored to fit the distinctive character and sense of place of Silo Ridge. With five distinctive neighborhoods, the Club offers a lifestyle to fit each Member's taste.

- The Green: Condos and Townhomes: The 97 luxury twoto four-bedroom condominiums and townhomes range from 1,800 to 3,700 square feet.
- Developer Customizable Homes: Spread amongst three (3) neighborhoods (Club Meadow, Lakeside, and Village Green Cottages), these 92 single-family, customizable residences range from 3,000 to 6,500 square feet with panoramic views.
- Estate Homesites: Nestled among a lush pine and deciduous hardwood forest abutting a 220-acre preserve, these 56 custom homesites range from half acre to two acres, creating the ideal setting to design your family retreat.
- Member & Residential Services: Provide round-theclock concierge and property management/maintenance assistance, 24/7 professional security, and access to private Members-only website and app dedicated to Silo Ridge Members.

#### THE PRIVATE CLUB

- Membership at Silo Ridge offers Discovery's signature vertical legacy membership structure providing club access to multiple generations within the same immediate family
- Tom Fazio-designed private golf course with two signature comfort stations, state-of-the-art practice facility, fun, challenging putting course, golf simulator and a golf house with dining venues, event lawn and Member boutique
- Silo Ridge has a strong focus on living well and combines fitness and healthy living for an overall commitment to wellness and balance
- Close proximity to world-class boarding schools
- The Stables, a 700-acre world-class equestrian center, featuring 24 stalls, riding ring and pony ring. In partnership with Higher Ground Farm, Members of all ability levels can take lessons and enjoy scenic trail rides. Built as a state-of-the-art show jumping facility, Higher Ground Farm offers top training for show jumpers and hunters and those looking to become a top competitor nationwide.
- Farm-to-table dining and special events present one-ofa-kind opportunities for family to create memories and experiences
- The Ice Rink: Olympic size ice-skating and hockey rink with warming hut

- Sledding hill
- "Field of Dreams" wiffle ball field
- Hunting lodge featuring sporting clays and skeet shooting
- Racquet Club: Outdoor and indoor tennis, paddle tennis and pickleball courts
- Organic garden and greenhouse complex with an orchard, rabbits, chickens, goats, beehives and private Member gardens
- Bait shop with fishing dock, cliff jump and stand-up paddleboards, kayaks, canoes, rods and reels
- Expansive 11,000-square-foot family barn that includes a kids' activity center, vintage arcade, bowling alley, movie theater, restaurant and bar
- Pool complex including a water slide, splash pool, kiddie pool, cabanas and chaise lounges

#### **OUTDOOR PURSUITS**

The Outdoor Pursuits team, Discovery's proprietary adventure guide service and outfitter, provides local knowledge and professional safety while helping your family create memories and unforgettable experiences that will be cherished for years. Organized ground and personalized activities include:

- Sporting clay and skeet shoots
- Miles of hiking, mountain biking and ATV trails
- World-class equestrian facilities
- Outdoor adventure camps
- Access to car racing at Lime Rock Park
- Stand-up paddleboarding, kayaking and canoeing
- Fly-fishing
- Archery and paintball
- Ice skating, ice hockey, cross-country skiing and snowshoeing
- Arts and crafts

#### TRAVEL LOGISTICS

The Silo Ridge Field Club team will arrange all aspects of travel for Members and their guests to create a seamless, door-to-door travel experience. Private transportation by car or helicopter is available upon request. For arrival by train, a member of the travel team greets visitors at the Wassaic Train Station in a Silo Ridge luxury vehicle and delivers them to their personal residence. Member Services' private transportation is available upon request via car service or helicopter.









#### **CLUB MEADOW 12**

For additional information about this property please contact sales@siloridge.com or 845.789.1770





T 845.789.1770 E sales@siloridge.com

#### SILO RIDGE FIELD CLUB

4651 Route 22, Amenia, NY 12501

**Sponsor:** Silo Ridge Ventures Property A LLC, 4651 Route 22, Amenia, New York 12501. **Developments:** Silo Ridge Condominium I and Silo Ridge Homeowners Association, Inc., 4651 Route 22, Amenia, New York 12501

The materials, features, and amenities described and depicted herein are based upon current development plans, which are subject to change without notice. This development plan is not a legal or sales document and is intended to show only general relationships. It may be revised from time to time. Refer to plots, legal descriptions and CC&Rs for actual lot sizes and restrictions. No guarantee is made that the features and amenities depicted by artist's renderings or otherwise described will be built or, if built, will be the same size or nature as depicted or described. Obtain the property report or its equivalent required by federal or state law and read it before signing anything. No federal or state agency judged the merits or value, if any, of this property. This advertisement is not an offering. No offering of the advertised units can be made and no deposits can be accepted, or reservations, binding or non-binding, can be made until an offering plan is filed with the New York State Department of Law. File No. CP14-0100; File No. CP14-0103